# Additional Features and Benefits of the *Crane Carrier LDT2*

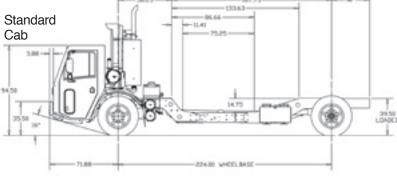
- Engine Emissions 50 state, clean idle, 2013 EPA certified
- Cummins Engine Protection 30-second shutdown
- Transmission Allison 5th Generation 3000 / 3500 RDS, 4000 / 4500 RDS
- 5th Generation Shifter pushbutton w/ Oil Level, Filter, & Clutch condition monitors
- Steering Column Tilt/Telescopic w/self cancelling turn signal switch both sides, standard
- Steering Wheel Black 18" soft touch, 2-spoke
- ABS Brake System Bendix, 4S/4M or 6S/6M with ATC optional
- Cab Construction 95.5" w x 54" d x 78" h, galvaneal steel
- Cab Insulation inside cab roof & back wall, outside cab bottom & engine cover
- Doors LH w/ manual roll-down window, lower view window; RH bi-fold w/ sliding window and lower view window
- Mirrors LH 16" x 7", stainless steel housing and arms, RH combination mirror 10" x 6.5" flat and 6.5" x 6" convex on adjustable locking arm
- Cab Tilt System RH manual hydraulic jack mounted behind cab, motorized tilt optional
- Chassis Wiring Packard "GXL" color coded, loomed wiring, SAE J1939 configured
- Mini-bus type electrical circuits modified reset breakers and relays
- Plug-in connectors & water resistant exterior connectors
- Lighting (2) 5" x 8" halogen headlights, (7) LED ID & marker lights
- 2 LED turn signals recessed in bumper
- **Dome Lights** Combination, interior map lights w/ selector switch
- Seats LH sit down bucket type, 2-way adjustable; RH stand up / flip up / fold down black vinyl or cloth
- Available Seat LH Options air ride, lumbar support, arm and head rests
- Safety Belts (2) w/ 7" shoulder height adjustment
- Sunvisors (2) hinged vinyl full width w/ document keepers
- Interior Trim upholstered engine cover, head liner and back wall panels
- HVAC 34,120 BTU/HR at 100° F, 3-speed blower

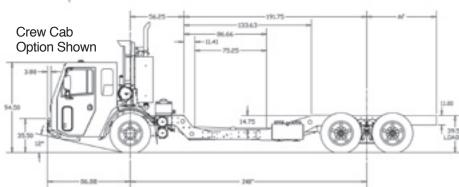
Our spacious cab is designed to reduce

Our spacious cab is designed to reduce driver fatigue with easier access and comfortable seating. We offer a wide variety of options to fit your needs.

Contact us at (918) 286-2300 to learn more!

Optional equipment may be shown





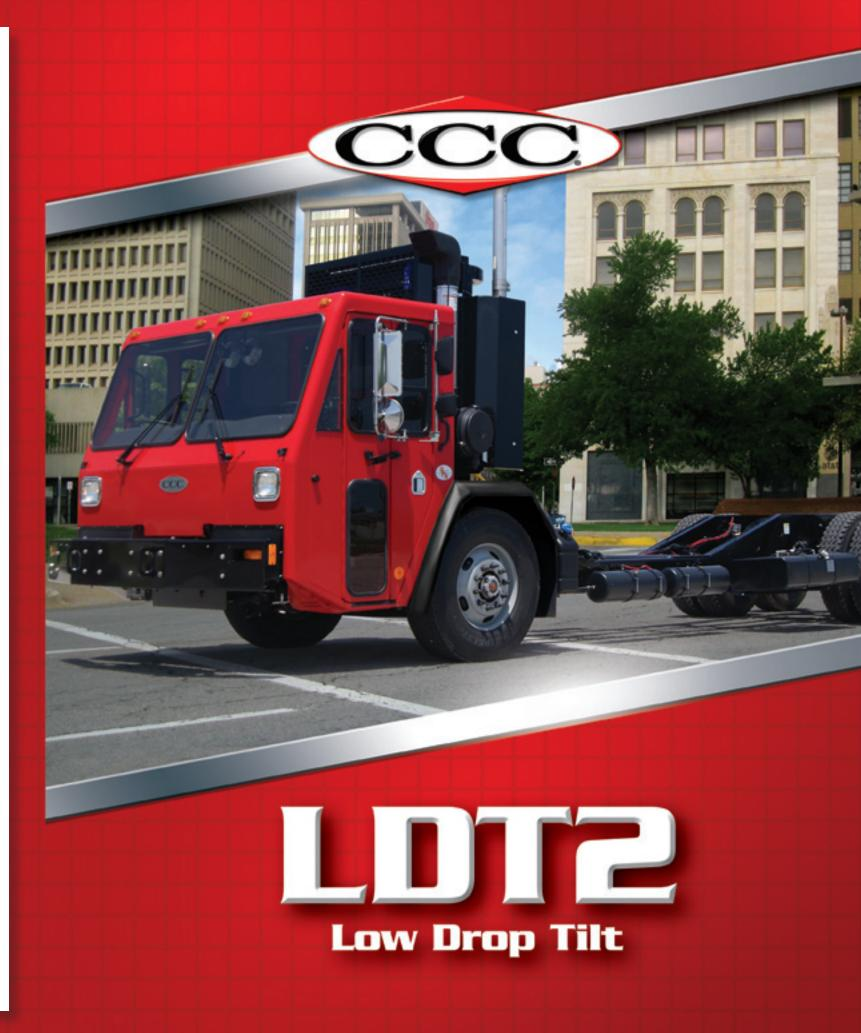


### **CRANE CARRIER COMPANY**

The Heavy Truck Specialists

1951 Reiser Ave SE, New Philadelphia, OH 44663
Phone (918) 286-2300 • Fax 918-286-2601
www.cranecarrier.com





### **Power To Get** the Job Done



Our rugged drop frames are designed and manufactured at CCC. Our attention to detail, durable cab construction, and ergonomic cab environment optimizes your employees' health and safety. Best of all, Crane Carrier vehicles are designed to give you the industry's lowest total cost of ownership which translates into a healthier fleet for years to come. So, what can Crane Carry for your Company?

#### Check out all the extremes we've packed into the LDT2:

- 18" step in height, both RH & LH sides
- Remote mounted radiator, 1814 sq. inches
- Increased interior space, small engine cover
- Increased visibility with large glass area
- Single Reyco spring, Ridewell tandem, Hendrickson single or tandem rear suspension available.
- Dual Tilt-telescoping steering columns standard on both sides
- 2013 EPA Diesel emission installation, DPF/SCR
- All LDT2 drop frames designed and manufactured at factory
- Comes standard with LH solid & RH Bi-fold door (LH Bi-fold optional or RH solid optional)
- Heavy duty front bumper standard
- Cummins ISL9, ISLG, ISX12, & ISX12G available
- Central fluid check location behind cab
- 10 gallon DEF tank with convenient location
- Quiet and comfortable interior
- Crew Cab option available



Cummins ISL9 Engine available in both Diesel and CNG configurations











Tandem **Turning Radius** 

Optional

60/40

Turning

Radius

**Great maneuverability** designed to get you in & out of alleys and other tight spaces.

our product delivers one of the industry's best turning radius.









CCC Designed & Manufactured

224" or 248" Wheelbase Remote Mounted Radiator

Large Door Opening

## What Makes the LDT2 an Industry Leader?





**Multiple Door Configurations** Solid, Bi-fold, or Flip Up/Fold Down on LH, RH, or both sides Reyco (Sgl), Ridewell (Sgl 60/40, Tandem), Hendrickson (Sgl, Tandem)